

AC IRP-October 26, 2010

USG DATA WAREHOUSE REDESIGN



USG Data Warehouse Redesign

- Matt Payne- ITS Project Manager
 - matt.payne@usg.edu

 Kanti Chalasani Redesign Project Lead/ Data Architect



Implementation Timeline


Requirements Gathering through 12/31/2010

- Academic, HR and Financials integrated into new data warehouse for parallel testingall 2011
- Facilities integrated into new data warehouse for parallel testing –



USG Data Warehouse Redesign

- Institution ETL (Extract Transform Load)
- USG Staging-Operational Store
- Relational Enterprise Data Warehouse
- Dimensional Data Marts
- Reporting
- Focus Groups
- Gather Comments/Feedback





Institution ETL-ADM Current

Academic Data Mart

- ETL Location
 - USO DB
 - Banner DB USO Delivered
 - Institution DB -Homegrown
 - SOAXREF Translations
- Validations(Editor)

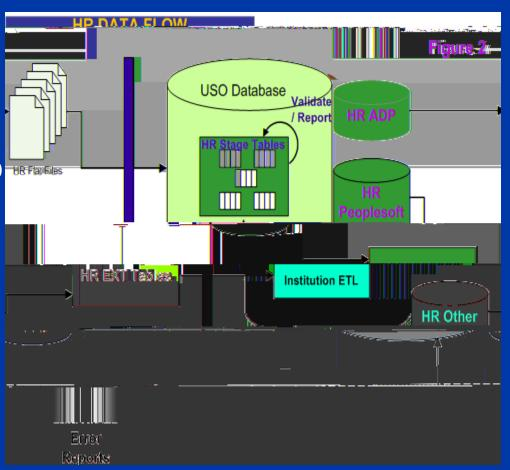
-



Institution ETL-HR Current

HR Data Mart

- ETL Location : USO DB
 - Automated extraction for AD
- Validations(Editor)
 - Invoke from portal

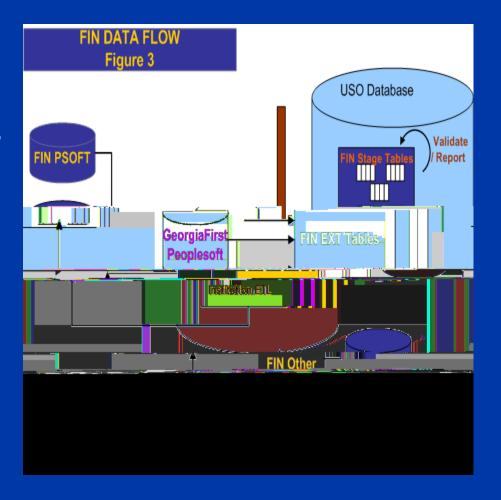





Institution ETL-FIN Current

Financial Data Mart

- ETL Location : USO DB
 - Invoke via portal
- Validations (Editor)
 - Invoke via portal after extract







New ADM ETL Process Proposal

ADM Extraction

- Define Standard **Staging DDL**
- **SOAXREF Translations**
 - Missing Translations
 - System Office Codes
- ETL Location
 - Based on Survey Results.
- Validations
 - USO Delivered for staging DDL
 - -Location
 - » USO and Institution
 - Update/Maintenance Plan








New HRETL Process Proposal

HR Data Mart

- Define Standard Staging DDL
- ETL Location: USO DB
 - Automated extraction for AD
- Validations (Editor)
 - Last step after ETL.
- Online Reports

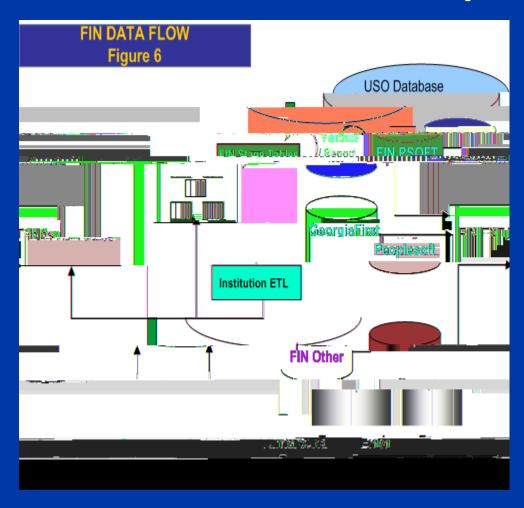




New Financial ETL Process Proposa

Financial Data Mart

- Define Standard <u>Staging</u>
 DDL
- ETL Location: USO DB
 - On Demand
- Validations(Editor)
 - On Demand
- Online Reports





New Institution ETL Review Proposa

Institution(s)

- 1. Extract
- 2. Validate/Clean Errors
- 3. Review USO Staging Repor
- 4. Notify

• USO

- 5. Review Staging Reports
- 6. Load to EDW
- 7. Review EDW Reports
- 8. Accept

• Institution(s)

9. Review EDW Reports10.Signoff





Standard Staging DDL



- Standard Staging DDL
- Institution ETL bundle



Standard Staging DDL



- Standard Staging DDL
- Institution ETL bundle
 - Validation Package
 - Error Reports
 - Headcount Reports
 - System Office Reference Codes
- Notify when USO Staging Data is clean
- DW Load initiated by USO



- Standard Staging DDL
- Institution ETL bundle
 - Validation Package
 - Error Reports
 - Headcount Reports
 - System Office Reference Codes
- Notify when USO Staging Data is clean
- DW Load initiated by USO
- Signoff USO Enterprise Data Warehouse(EDW)



Questions/Suggestions